
# CITADIN<sup>™</sup> 80 PAVER

# REGULAR OR SMOOTH PREMIUM @ FINISHES

# PEDESTRIANS & BICYCLES CARS MID-SIZE VEHICLES HEAVY VEHICLES (2 axles) HEAVY VEHICLES (3 axles)

COLORS Regular finish





|               | HEIGHT X WIDTH 2     | ( LENGTH CM / IN                          |      |  |
|---------------|----------------------|---|------|--|
|               | 8 x 40 x 60          | $3^{1/8} \times 15^{3/4} \times 23^{5/8}$ | •••• |  |
| Units/Surface | 4,17 /m <sup>2</sup> | 0,39 /ft²                                 |      |  |
| Qty/row       | 0,96 m <sup>2</sup>  | 10,33 ft <sup>2</sup>                     |      |  |
| Qty/cube      | 8,64 m <sup>2</sup>  | 92,97 ft <sup>2</sup>                     |      |  |
| Weight/unit   | 45 kg                | 99 lb                                     |      |  |
| Weight/cube   | 1599 kg              | 3525 lb                                   |      |  |
| _             |                      |   |      |  |

Approximate coverage areas for one bag of polymeric sand (22,7 kg) 13,24 m<sup>2</sup> 142,5 ft<sup>2</sup>

Gray and charcoal
Ice gray
Travertine beige

Smooth Premium **©** finish Ivory beige

### COLORS










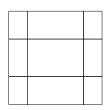


Colors with solar reflectance indices contributing to the LEED program in order to reduce the creation of heat islands in urban areas as much as possible.

## PATTERNS







Pattern 2 Checker pattern (80 x 400 x 600)

### **TECHNICAL INFORMATIONS**

| Product          | Standard   | Compressive strength | Durability to freeze-thaw cycles with utilisation of de-icing salts   | Water absorption | Dimensional tolerances   |
|------------------|------------|----------------------|---|------------------|--|
| Citadin 80 paver | CSA A231.2 | 50 MPa (7250 psi)    | Maximum loss of initial weight<br>in saline solution (NaCl 3%):<br>225 g/m² (0,74 oz / ft²) after 28 cycles<br>500 g/m² (1,64 oz / ft²) after 49 cycles | 5 % maximum      | Lenght: -1 mm to +2 mm (-1/32 in to + 5/64 in) Width: -1 mm to +2 mm (-1/32 in to + 5/64 in) Height: ±3 mm (±1/8 in) |

### **SPECIFICATION CLAUSE**

**SPEC. NOTE:** Include the following article in part 2-Products of section 32 14 13-Precast Concrete Pavers. It prescribes the choice for BOLDUC autoblocking Urban Pavers for landscaping purposes. It should describe the geometric and physical characteristics and indicate the paver selected, its dimensions, color and finish.

### PART 2 - PRODUCTS

### 2.1 Precast Concrete Pavers

- 1 Precast concrete pavers complying with CSA A231.2 and the following prescriptions.
- .2 Citadin 80 paver supplied by BOLDUC.
- .1 Thickness: 8 cm (31/8 in)
- .2 Nominal Dimensions:
- .3 Color:
- .4 Texture: Regular or Smooth Premium Finishes

Cover snow removal tools with Teflon or neoprene protectors to minimize the risk of damage from scratches.

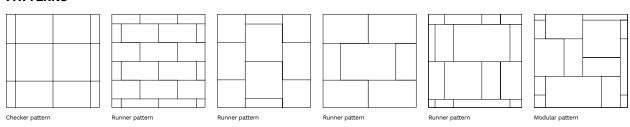


CANADA: 1800 463-8966 USA: 1800 603-5567

# **PRESTIGE™ 80 PAVER**

# PREMIUM FINISHES 10

### **PATTERNS**



The layout shown in the above illustration is for information purposes only. Bolduc disclaims all responsibility for the excess or lack of pavers resulting from an installation according to these laying patterns.

### **TECHNICAL INFORMATIONS**

| Product           | Standard   | Compressive strength | Durability to freeze-thaw cycles with utilisation of de-icing salts  | Water absorption | Dimensional tolerances   |
|-------------------|------------|----------------------|--|------------------|--|
| Prestige 80 paver | CSA A231.2 | 50 MPa (7250 psi)    | Maximum loss of initial weight<br>in saline solution (NaCl 3%):<br>225 g/m² (2/7 oz / ft²) after 28 cycles<br>500 g/m² (1,64 oz / ft²) after 49 cycles | 5 % maximum      | Lenght: -1 mm to +2 mm (-1/32 in to + 5/64 in) Width: -1 mm to +2 mm (-1/32 in to + 5/64 in) Height: ±3 mm (±1/8 in) |

### **SPECIFICATION CLAUSE**

**SPEC. NOTE:** Include the following article in part 2-Products of section 32 14 13-Precast Concrete Pavers. It prescribes the choice for BOLDUC autoblocking Urban Pavers for landscaping purposes. It should describe the geometric and physical characteristics and indicate the paver selected, its dimensions, color and finish.

### PART 2 - PRODUCTS

### 2.1 Precast Concrete Pavers

- .1 Precast concrete pavers complying with CSA A231.2 and the following prescriptions.
- .2 Prestige 80 paver supplied by BOLDUC.
  - .1 Thickness: 8 cm (3<sup>1/8</sup> in)
  - .2 Nominal Dimensions:
  - .3 Color:
  - .4 Texture: Smooth Premium or Grenart Premium finishes

 $\hbox{Cover snow removal tools with Teflon or neoprene protectors to minimize the risk of damage from scratches.}$ 

